

3416 Hamilton Boulevard, Allentown, PA 18103

### **Executive Summary**



AVAILABLE SF:	800 SF
AVAILABILITY:	Immediate
LEASE RATE:	\$20.00/NNN
BUILDING SIZE:	Approximatly 4,108 SF
ZONING:	HC - Highway Commercial
ZONING:	HC

#### **PROPERTY OVERVIEW**

This freestanding building has an 800 SF Suite for lease. The property is perfect for a small business that could benefit from frontage on Hamilton Boulevard.

#### **PROPERTY FEATURES**

- Fantastic Visibility
- Great Access to Route 309, I78 and PA Turnpike
- Opportunity for Business Signage
- Close proximity to Cedar Crest College, Lehigh Valley Health Network, Dorney Park, Restaurants and Many Services
- Uses include:
- Business and Professional Office
- General Business
- Professional Services Businesses
- Medical Office

CINDY MCDONNELL FEINBERG cfeinberg@feinbergrea.com Cell: 610.360.9733 Direct: 610.709.6233





3416 Hamilton Boulevard, Allentown, PA 18103

#### **Additional Photos**





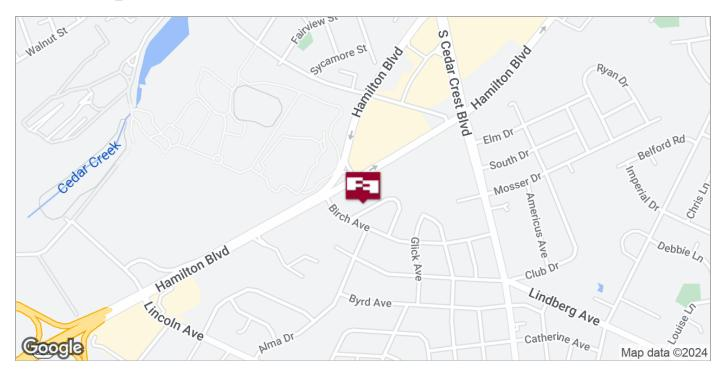
CINDY MCDONNELL FEINBERG cfeinberg@feinbergrea.com Cell: 610.360.9733 2 Direct: 610.709.6233

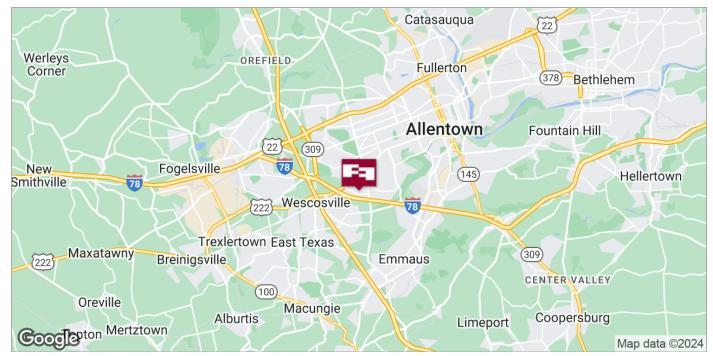




3416 Hamilton Boulevard, Allentown, PA 18103

### **Location Maps**





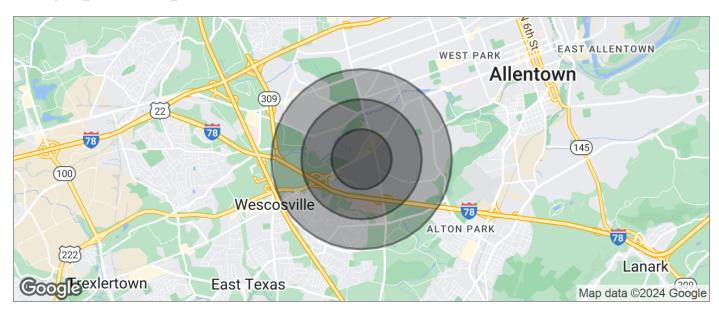
CINDY MCDONNELL FEINBERG cfeinberg@feinbergrea.com Cell: 610.360.9733 Direct: 610.709.6233





3416 Hamilton Boulevard, Allentown, PA 18103

### **Demographics Map**



POPULATION	0.5 MILES	1 MILE	1.5 MILES
TOTAL POPULATION	1,628	6,884	16,645
MEDIAN AGE	48.5	45.8	44.8
MEDIAN AGE (MALE)	45.1	47.3	46.0
MEDIAN AGE (FEMALE)	50.2	47.3	46.1
HOUSEHOLDS & INCOME	0.5 MILES	1 MILE	1.5 MILES
TOTAL HOUSEHOLDS	613	2,667	6,782
# OF PERSONS PER HH	2.7	2.6	2.5
AVERAGE HH INCOME	\$101,805	\$109,423	\$109,777
AVERAGE HOUSE VALUE	\$258,138	\$289,461	\$300,742
	Ψ=90,190	Ψ=09,401	Ψ300,/4=
RACE	0.5 MILES	1 MILE	1.5 MILES
RACE	0.5 MILES	1 MILE	1.5 MILES
RACE % WHITE	0.5 MILES 80.3%	1 MILE 81.1%	1.5 MILES 80.9%
RACE % WHITE % BLACK	0.5 MILES 80.3% 8.6%	1 MILE 81.1% 4.2%	1.5 MILES 80.9% 3.1%
RACE % WHITE % BLACK % ASIAN	0.5 MILES 80.3% 8.6% 2.3%	1 MILE 81.1% 4.2% 5.2%	1.5 MILES 80.9% 3.1% 7.2%
RACE % WHITE % BLACK % ASIAN % HAWAIIAN	0.5 MILES 80.3% 8.6% 2.3% 0.0%	1 MILE 81.1% 4.2% 5.2% 0.0%	1.5 MILES 80.9% 3.1% 7.2% 0.1%
RACE % WHITE % BLACK % ASIAN % HAWAIIAN % INDIAN	0.5 MILES 80.3% 8.6% 2.3% 0.0% 0.0%	1 MILE 81.1% 4.2% 5.2% 0.0% 0.0%	1.5 MILES 80.9% 3.1% 7.2% 0.1% 0.0%

<sup>\*</sup> Demographic data derived from 2020 ACS - US Census

CINDY MCDONNELL FEINBERG cfeinberg@feinbergrea.com Cell: 610.360.9733 Direct: 610.709.6233

